## Working together effectively

Ag obair go héifeachtach le chéile

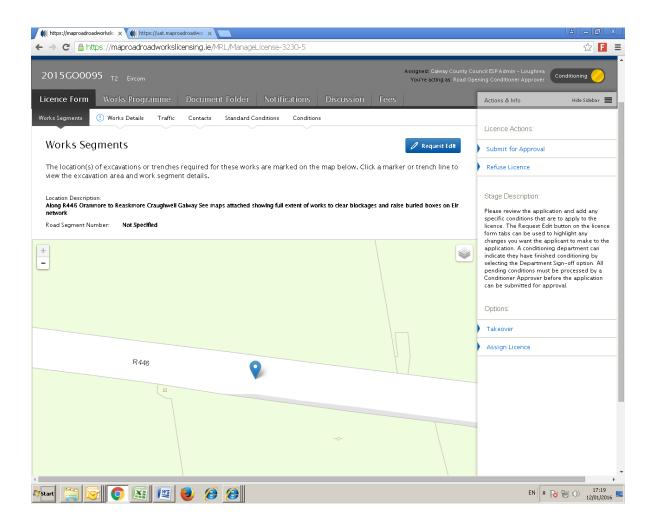


Title: Changing Licensing Area & User		
Reference:	10	
Revision:	1	
Date:	08/03/17	

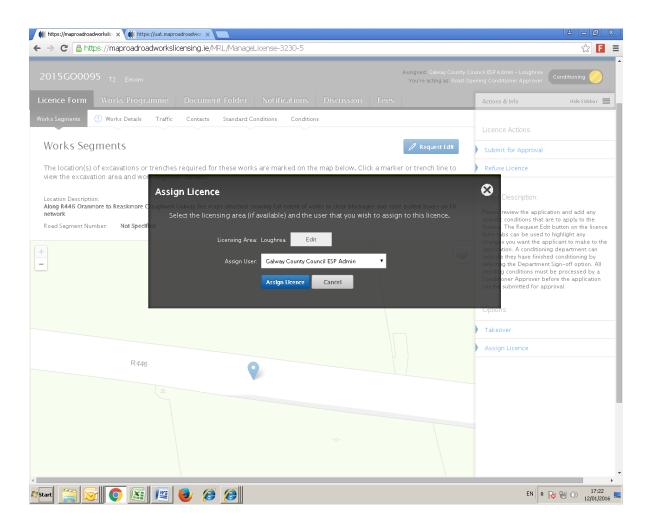


## It is possible to assign another user to an application in any stage.

## Select Assign Licence

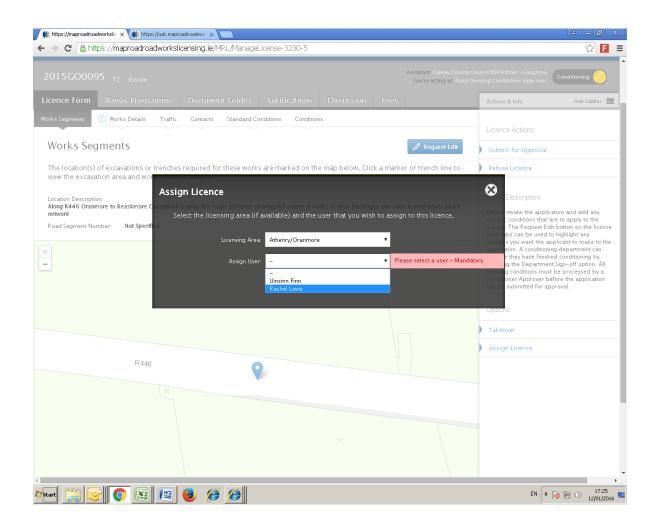


Select the Edit option to enable you to select a different Licensing Area.



On editing the Licensing Area the relevant users will automatically populate the drop down menu.

Please select relevant user.



## Please submit any queries to the RMO through Support@mrl.jitbit.com

